



Application Configuration Proposal

Fernando (Fred) Oliveira

Orchestration Scenarios relevant for this proposal

Confluence Page: https://wiki.onap.org/display/DW/Orchestration+Scenarios

- ONAP with Vendor VNFM, EMS, SA and Inventory #1a (VNF deployment)
- ONAP with Vendor VNFM, EMS, SA and Inventory #1b (VNF Scale Out)
- ONAP with Vendor VNFM, EMS, SA and Inventory #1c (VNF Scale In)
- ONAP with Vendor VNFM, EMS, SA and Inventory #1d (VNF deployment with Application Configuration via SOL003 ModifyVnfInfo interface)
- ONAP with Vendor VNFM, EMS, SA and Inventory #1e (VNF deployment with Application configuration via SOL003 ModifyVnfInfo interface and SOL002 ConfigureVNF interface)
- ONAP with Vendor VNFM, EMS, SA and Inventory #1f (VNF deployment with Application configuration via ONAP Netconf/Restconf)
- ONAP with Legacy Orchestration, EMS, SA and Inventory #2 (NS deployment)
- ONAP with Legacy Orchestration, EMS, SA and Inventory #3a&b (Service deployment with VNF with ONAP App config and NS deployment)



Orchestration Scenarios derived requirements

- VNF Application Parameter definition
 - ONAP needs a way for a VNF package to supply the definition of the application parameters
 - Approach A; ONAP needs to ingest and interpret a SOL001 compliant VNF Descriptor that includes the Configurable Properties (VNFSDK, SDC)
 - Approach B: ONAP needs to ingest and interpret an artifact in a SOL004 package that includes the Configurable Properties (VNFSDK, SDC)
 - ONAP needs to present these Configurable Properties in the design of an ONAP Service (SDC)
- VNF Application Configuration over SOL003 ModifyVnfInfo interface using a vendor specific VNFM (1d)
 - Upon Service deployment, ONAP needs to pass the Application Configurable Properties with the supplied values to the external VNFM that was used to deploy the VNF using the SOL003 ModifyVnfInfo interface (SO)
 - As part of a Change Management operation, ONAP needs to pass the updated Configurable Properties and new values to the external VNFM that was used to deploy the VNF using the SOL003 ModifyVnfInfo interface (SO)
 - As part of an ONAP recovery operation, ONAP needs to query the VNF to get the current state and values of the Configurable Properties using the external VNFM that was used to deploy the VNF using the SOL003 Query interface (SO)



Proposal for Application Configuration using ETSI mechanisms; Add SOL003 adapter as an APP-C/GNF-C plugin.

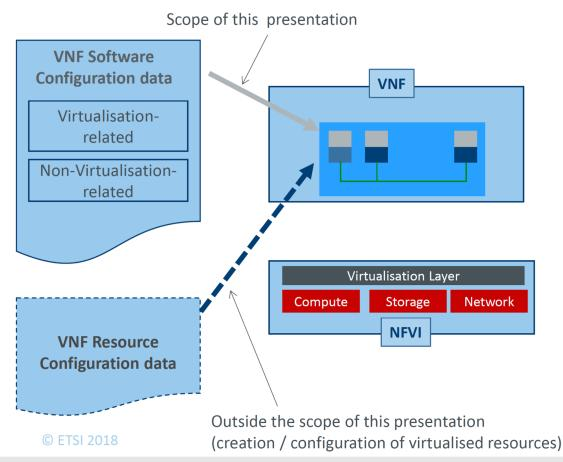
- Leverage SOL001 VNF-D ConfigurableProperties to describe all of the Application Configuration that the VNF supports
- Use SOL003 ModifyVnfInfo interface to program the application configuration
 - Initial Deployment related data (DNS, EMS, NTP, ...)
 - Initial Application Configuration (Cluster partner(s), profile, users, ..)
 - Ongoing configuration updates (new profile, new users, ...)
- Agnostic to VNFM→ VNF configuration mechanism
 - Restconf/Netconf
 - SOL002 VNF Configuration interface
 - Proprietary



ETSI defined configuration data (SOL001 Configurable Properties)



Classification of VNF configuration data



Virtualisation-related configuration parameters

- Parameters whose value is or can be influenced by processing functions in the NFVI and/or NFV-MANO
- e.g. IP address of a Connection Point of a VNFC to be configured on another VNFC

Non-virtualisation-related configuration parameters

- Parameters whose value cannot be influenced by processing functions in the NFVI and/or MANO



SOL001 VNF-D Configurable Properties Example:

```
tosca definitions version: tosca simple yaml 1 2
node types:
 MyCompany.SunshineDB.1 0.1 0:
    derived from: tosca.nodes.nfv.VNF
    properties:
      flavour id:
        constraints:
          - valid values: [ simple, complex ]
      configurable properties:
        type: MyCompany.datatypes.nfv.VnfConfigurableProperties
data types:
 Mycompany.datatypes.nfv.VnfConfigurableProperties:
    derived from: tosca.datatypes.nfv.VnfConfigurableProperties
    properties:
      additional configurable properties:
        type: MyCompany.datatypes.nfv.VnfAdditionalConfigurableProperties
 MyCompany.datatypes.nfv.VnfAdditionalConfigurableProperties:
    derived from: tosca.datatypes.nfv.VnfAdditionalConfigurableProperties
    properties:
      name prefix in vim:
        type: string
        required: false
      dns server:
        type: string
        required: true
```



ETSI defined configuration data (SOL001 Configurable Properties)

CONFIGURATION PATH B: (OSS -> NFVO or EM ->) VNFM -> VNF software instance

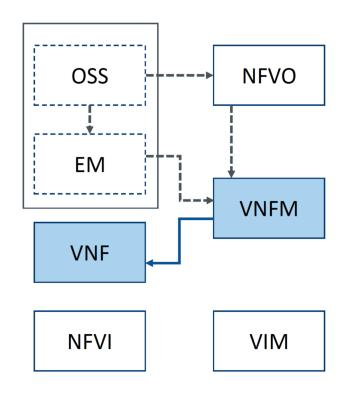


Relies on the support of the optional VNF Configuration interface (push mode) or on VNF LCM notifications followed by a Query VNF operation (Pull Mode) defined in ETSI GS NFV-IFA 008.

Non-virtualisation-related configuration data

Virtualisation-related configuration data

Relies on the configurable properties declared in the VNFD and/or on pre-defined parameters available in VnfInfo (DHCP server address to use, Addresses and ports assigned to the Connection Points)



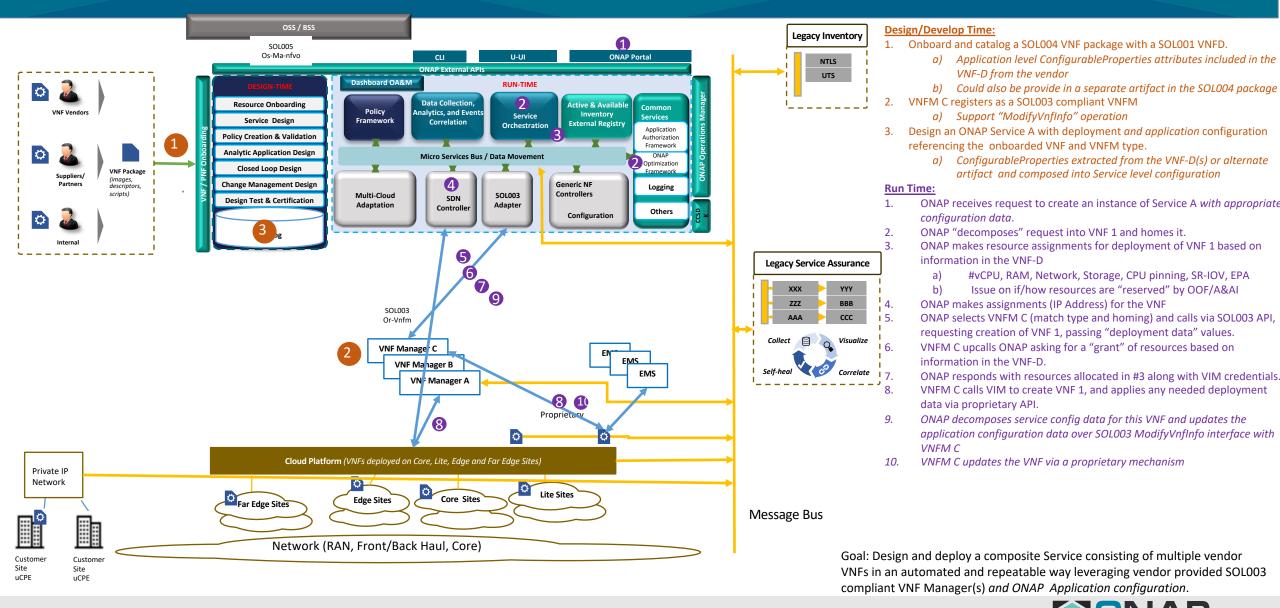
Optional Interactions

© ETSI 2018

> VnfInfo represents the runtime view of a VNF instance exposed by a VNFM.

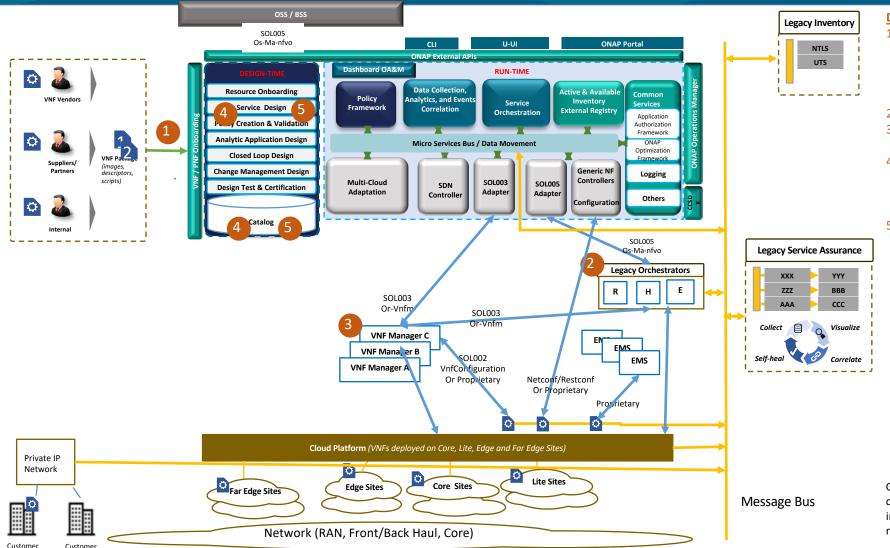


ONAP with Vendor VNFM, EMS, SA and Inventory #1d (VNF deployment with Application configuration via SOL003 ModifyVnfInfo interface)





ONAP with Legacy Orchestration, EMS, SA and Inventory #3a (Service deployment with VNF (with ONAP App config) and NS deployment) (Design Time)



Design/Develop Time:

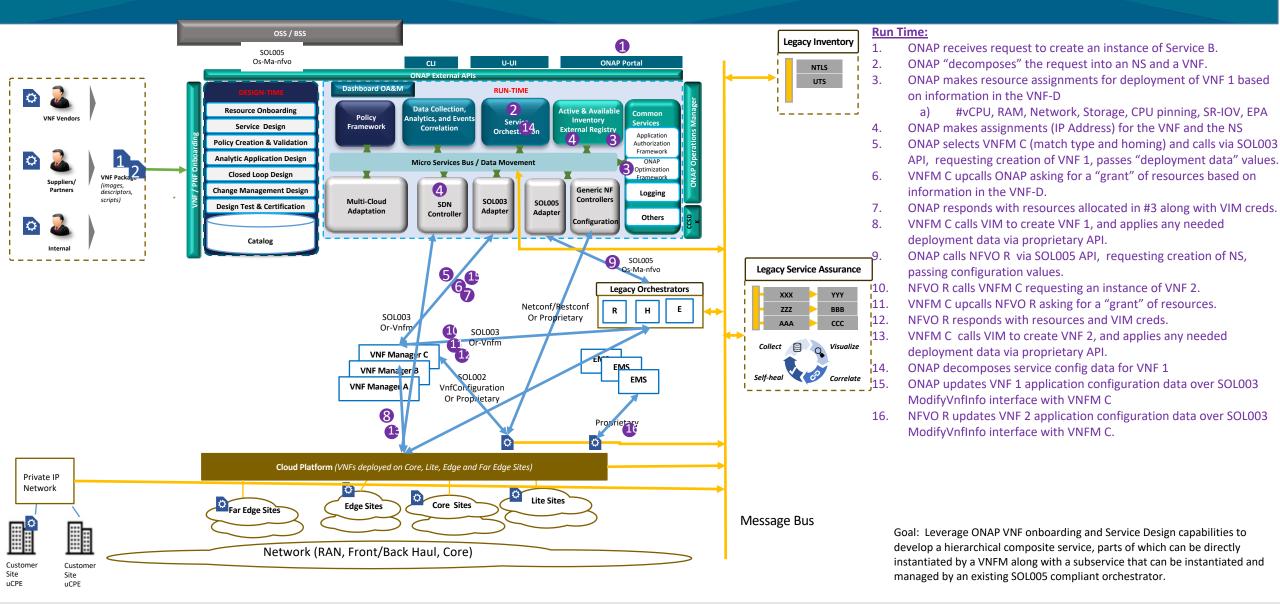
- 1. Onboard SOL004 VNF packages with a SOL001 VNFD.
 - a) Application level ConfigurableProperties included in the VNFD from the vendor
 - b) Could also be provide in a separate artifact in the SOL004 package
- 2. NFVO R registers as a SOL005 compliant NFVO
- 3. VNFM C registers as a SOL003 compliant VNFM
 - a) Supporting "ModifyVnfInfo" operation
- 4. Design an ONAP Service A referencing VNF 1 and and NFVO R.
 - a) ConfigurableProperties extracted from the VNFD or alternate artifact and composed into Service level configuration
- 5. Design an ONAP Service B with deployment *and application* configuration referencing VNF 2 and Service A.
 - a) ConfigurableProperties extracted from the VNFD or alternate artifact along with Service A configuration properties and composed into Service B configuration

Goal: Leverage ONAP VNF onboarding and Service Design capabilities to develop a hierarchical composite service parts of which can be directly instantiated by a VNFM along with a subservice that can be instantiated and managed by an existing SOL005 compliant orchestrator.



uCPE

ONAP with Legacy Orchestration, EMS, SA and Inventory #3b (Service deployment with VNF with ONAP App config and NS deployment) (Run Time)



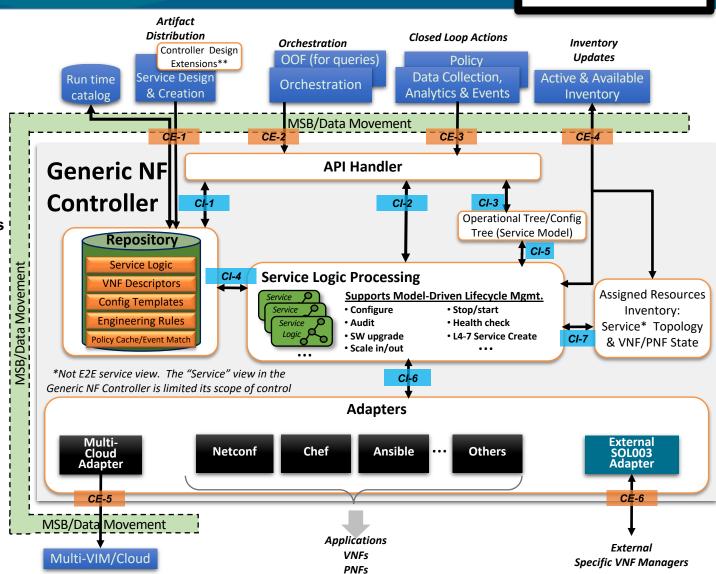




Generic NF Controller Architecture

CE-x Controller External API
CI-x Controller Internal API

- Generic NF Controller configures and maintains the health of VNFs/PNFs/services* (L0-7) throughout their lifecycle.
 - The Lifecycle Management and Configuration Functions are a normalization of the controller functions into a common, extensible library
- Programmable network application management platform
 - Behavior patterns programmed via models and policies
 - Standards based models & protocols for multi-vendor implementation
 - Extensible SB adapter set including vendor specific VNF-Managers
 - Operational control, version management, software updates, etc.
- Manages the health of VNFs/PNFs within its scope
 - Policy-based optimization to meet SLAs
 - Event-based control loop automation to solve local issues near real-time
- Local source of truth
 - Manages inventory within its scope
 - All stages/states of lifecycle
 - Configuration audits
- Key Attributes of Generic NF Controllers
 - Intimate with network protocols
 - Manages the state of services
 - Provide Deployment Flexibility to meet user scalability / resilience needs



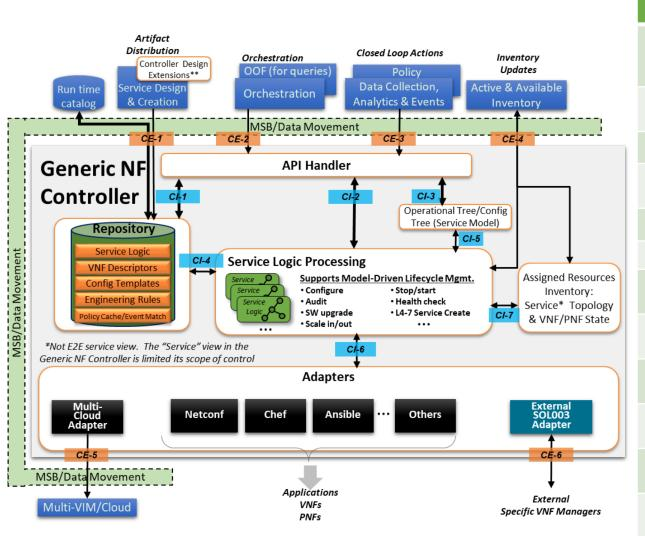
^{*}How the services are to be handled is for further study

^{**} Controller Design plugin extensions to be integrated into SDC Design Studio and Workflow

^{***}CE-6 not needed - see External Controller materials

Generic NF Controller – External/Internal Interface Definitions





	Interface Definitions					
CE-1	Distribution of artifacts from Service Design and Creation – artifacts distributed to Run Time Catalog, GNFC receives notification and pulls from Run Time Catalog Note: Controller Design Plugin Extensions to be integrated into Service Design & Creation					
CE-2	Service requests from Orchestration ONAP Optimization Framework (OOF) queries for VNF state and available capacity					
CE-3	Closed Loop action requests from Data Collection, Analytics & Events/Policy					
CE-4	Inventory retrieval from Active & Available Inventory by Service Logic Processing engine Inventory updates to Active & Available Inventory by Assigned Resources Inv					
CE-5	Lifecycle management requests to Multi-Cloud (e.g., stop/start VM)					
CE-6	LCM requests to an external VNF Manager that has responsibility of the target VNF					
CI-1	API Handler looks up or retrieves the corresponding Service Logic instance that maps to NB service request (service/network yang)					
CI-2	API Handler calls Service Control Processing to perform the Service Logic on the target service or network					
CI-3	Prior to CI-2, API Handler might query the (in-memory) Operational/Config Trees for the network or service details (if already existing)					
CI-4	Service Control Processing retrieves the Service Logic, Config Templates, Engineering rules, and Policies as part of processing the requested action					
CI-5	Service Control Processing queries and/or updates Operational/Config Trees as part of making changes to the network (VNFs/PNFs)					
CI-6	Service Control Processing requests adapter layer to update/configure VNF/PNF update using the appropriate adapter for the VNF/PNF					
CI-7	Service Control Processing queries and/or updates local Assigned Resources Store/Inventory as part of making changes to the network (VNFs/PNFs)					

GNFC – External Interface Details

	Interface Definitions	Beijing Rel.	Casablanca Rel.	Protocol /Service	Comments
CE-1	Distribution of artifacts from Service Design and Creation	SDC→[no GNFC]	SDC → GNFC (trigger) GNFC → Run Time Catalog (pull)	DMaaP	
CE-2	Service requests from Orchestration Queries from ONAP Optimization Framework (OOF) for VNF state and available capacity	SO, Portal → [no GNFC] OOF → [no GNFC]	SO, Portal → GNFC OOF queries – not in scope?	REST	Generic Request API. See next slide for orchestration requests for LCM actions.
CE-3	Closed Loop action requests from Data Collection, Analytics & Events & Policy	DCAE → [no GNFC] Policy – not in scope	DCAE → GNFC Policy – not in scope	DMaaP	
CE-4	Inventory retrieval from Active & Available Inventory by Service Logic Processing engine Inventory updates to Active & Available Inventory by Assigned Resources Inventory	A&AI ⇔ [no GNFC]	A&AI ⇔ GNFC	REST	
CE-5	Configuration requests for cloud infrastructure networking Lifecycle management requests to Multi-Cloud (e.g., stop/start VM)	Multi-Cloud – not in scope	GNFC → M-Cloud	REST	
CE-6	Lifecycle management requests to SOL003 VNFM (e.g., create/instantiate/terminate/scale/heal VNF) Lifecycle Notification events from SOL003 VNFM		GNFC → SOL003 VNFM SOL003 VNFM → GNFC	REST	E release??

- Controllers are to be Model-Driven APIs in Dev, Design, Run-Time catalogs
- Payloads: parameter values defined in the platform Data Dictionary (model/meta-data driven)
- Beijing Release does not have an implementation of GNFC
- For Casablanca it is recommended that APPC and SDNC begin to transition toward GNFC (for new use cases such as 5G)

Next Steps

- Further discussion in the Orchestration Scenarios Task force
 - Agree on standard approach for a VNF to provide it's application parameters
 - Agree on mechanism(s) to pass values of the application parameters to VNFs
- Design and develop a PoC of using a SOL003 Plugin to APP-C/GNF-C so that configuration and other LCM can follow the current path

