

Configuration & Persistency Service



Release 8 (Honolulu) Requirements Presentation
 Aug 17, 2020 version 1

NOKIA Ben Cheung (Nokia)
NOKIA Marge Hillis (Nokia)
SARI Shankar N K (AT&T)

Shark Ted Johnson (AT&T)

Shark Claudio Gasparini

ERICSSON Toine Siebelink (Ericsson)

ERICSSON Finnerty (Ericsson)

ERICSSON Jacqueline Beaulac (Ericsson)

ERICSSON ■ Rishi Chail (Ericsson)

ERICSSON ○ Ciaran Johnston (Ericsson)

Rawel Slowikowski (Samsung)


Swami N (Wipro)

Bell Bruno Sakoto (Bell Canada)

verizon Fred Feisullin (Verizon Wireless)

R8 Requirements Presentation

TIME	AUG 17, 2020 C&PS REQUIREMENTS SubComm AGENDA
20 min	Overview of C&PS & Agenda – Introduction to C&PS
20 min	Model Driven C&PS Proof of Concept (PoC) – Overview of the Model-Driven C&PS PoC for R7
3 min	R8 & Beyond Roadmap — Model Driven Proof of Concept (PoC) in R7, way forward in R8 Honolulu, New plan & roadmap
12 min	Use Cases using C&PS Database – Overview of C&PS Applications
5 min	Questions & Answers – Q&A



TIME	Q&A Session Post-Session
(1 hour)	Follow-up questions – Follow-up meetings at C&PS Team Call (Fridays)





Overview of Configuration & Persistency Service









Configuration & Persistency Service in R8



Executive Summary - The Configuration & Persistency Service (C&PS) is a *real-time service* that is designed to serve as a data repository for Run-time Network Element (configuration) data that needs to be persistent applicable to multiple domain (RAN, Transport, and Core). This was explored as a R7 PoC. *Focus on storing run-time DATA RELATED to NETWORK ELEMENT instances.* In R8, this is being proposed as a stand-alone project.

Business Impact - The ability for service operators to <u>visualize and manage network element</u> <u>data in a network (PNFs, VNFs, and logical constructs)</u> with ONAP is a critical business function because they are key Life Cycle Management (LCM) and OA&M operations. The project has business impacts to enhance the operation of data-handling within ONAP by providing efficient data layer services.

Business Markets - This project applies to any domain (wireless, transport, optical, and wireline) that ONAP may manage. It is not a market or geographical specific capability. It is expected that scaled ONAP installations such as Edge & Core ONAP deployments will also deploy the database across each installation. **Funding/Financial Impacts** - This project represents a large potential Operating Expense (OPEX) savings for operators because of the ability to configure networks saving time and expenses.







Design-Time

(SDC)

xNF Onboarding

Catalog

ONAP Shared Utilities

CCSDK

Model Utilities

TOSCA Parser

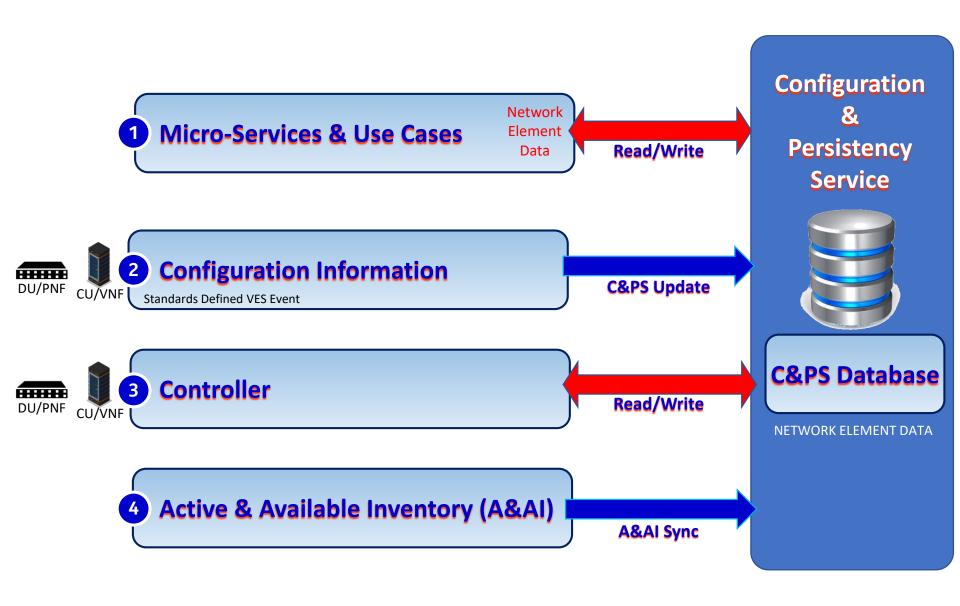
! VNF

¹ Validation

OSS / BSS / Other Orchestration & Management Design Legend **Operations ONAP Operations Run-Time Manage ONAP** Manager (OOM) Interfaces VVP VNF SDK O&M Dashboard (VID) **Use-Case UI External APIs** CLI Portal **Control Loop Policy** Service **Active & Available Service Design & Creation** External System Shared **Automation (CLAMP)** Orchestration (SO) Framework Inventory (AAI) Register (ESR) **Services** AuthN/AuthZ (AAF) Service/xNF Design Microservice Bus (MSB) / Message & Data Routers (DMaaP) Optimization (OOF) Workflow Designer Logging Correlation Engine Virtual Infrastructure SDN **Application** Audit (POMBA) Controller Design Studio (Holmes) Adaptation **Function** Controller Controller Multi-Site State (MUSIC) DCAE Design Studio **Data Collection** (Multi-VIM/ Controller (APPC) (SDNC) **Analytics &** & Others ... (VFC) Cloud) **Events (DCAE) Configuration & Persistency Service External Systems Third Party Controllers EMS sVNFM** Environment **Network Function Layer VNFs** Managed **PNFs** Hypervisor / OS Layer OpenStack **Public Cloud** Commercial VIM **Kubernetes** MPLS IP Public Private Private Edge Cloud Cloud DC Cloud

Configuration & Persistency Service (C&PS)

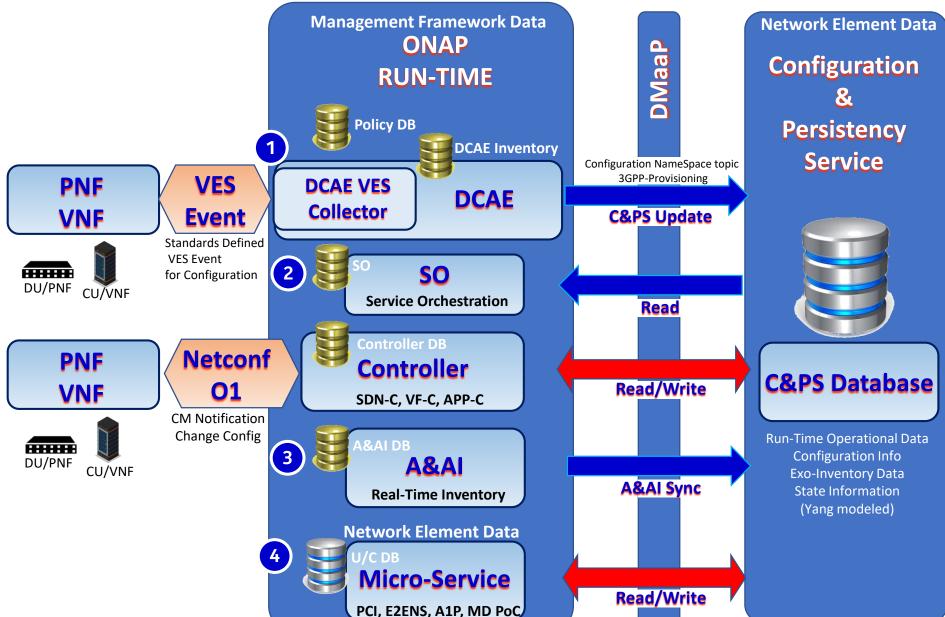






Configuration & Persistency Service (C&PS)









Configuration & Persistency Service (C&PS)









Network Element Data Application Parameters Configuration Parameters

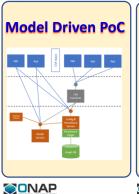
C&PS Update






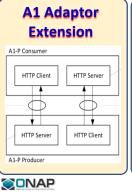
GUI Access

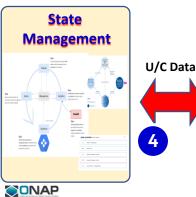
ONAP Micro-services, POCs & Use Cases











Persistency Service

Network Element Data

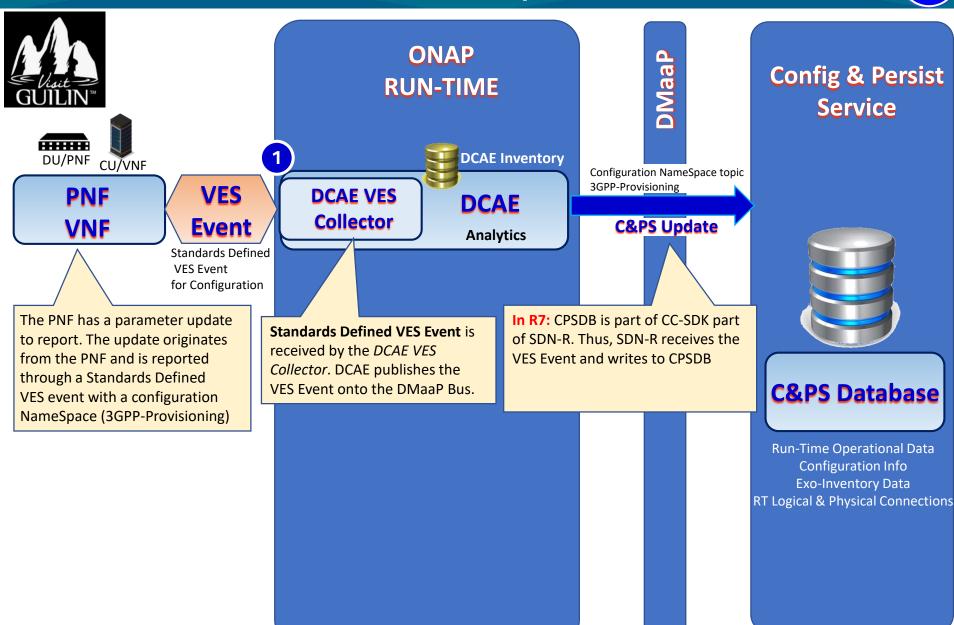
Configuration

Run-Time Operational Data Configuration Info Exo-Inventory Data State Information

C&PS Database

C&PS READING: PNF Reports StndDef VES

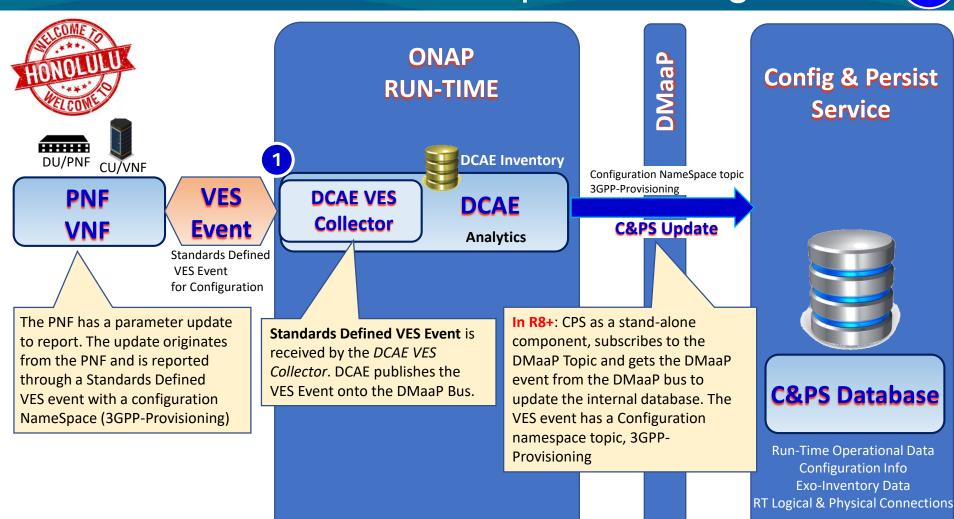






C&PS READING: PNF Reports Configuration











Data Persistency Service (Run-Time View)









DMaaP

Config & Persist Service

(1) During Network setup
"getall" retrieves from A&AI the
ENTIRE A&AI graph. Used to
setup the initial view of C&PS
(2) Updates additions/deletions
of xNFs. "AAI-Event" (operation
Addition / delete)

In R7 PoC: "getall" A&AI update, individual A&AI update
In R8+: CPSDB is a stand-alone component. Performs "getall" A&AI update and atomic A&AI update.
Atomic "updates" from A&AI add/remove of xNF is published by A&AI as an update on DMaaP bus

A&AI Sync



C&PS Database

Run-Time Operational Data Configuration Info Exo-Inventory Data RT Logical & Physical Connections



A&AI

Inventory, Listener







C&PS WRITING: Micro Service Update







ONAP RUN-TIME

DMaaP

Config & Persist Service

A Micro-Service, for example OOF/SON/PCI determines that an update is needed to CPSDB from operation/algorithm. It publishes to the DMaaP bus an update event.

In R7 PoC: CPSDB is in CC-SDK (part of SDN-R). Thus, SDN-R receives the VES Event and writes to CPSDB In R8+: CPSDB is a stand-alone component. CPSDB subscribes to the DMaaP topic and gets the DMaaP event off the DMaaP bus to update itself.



Run-Time Operational Data Configuration Info Exo-Inventory Data RT Logical & Physical Connections









C&PS WRITING: From Controller SDN-R





ONAP RUN-TIME

SO, Policy, or Control Loop has determined a parameter update is needed to the xNF. The Controller (SDN-R) eventually gets the configuration update. SDN-R publishes to the DMaaP bus an update event.

DMaaP

Config & Persist Service

E

In R6/R7: CPSDB is in CC-SDK (part of SDN-R). Thus, SDN-R receives the VES Event and writes directly to CPSDB

Read/Write



DU

PNF

VNF

The Controller (SDN-R) also

sends a message to the xNF to

update the parameter. This may

be done via NetConf/O1/Ansible



2)

Netconf

01

Ansible, Chef

CM Notification

Change Config

Controller DB

Controller

SDN-R, VF-C, APP-C

C&PS Database

Run-Time Operational Data Configuration Info Exo-Inventory Data RT Logical & Physical Connections

xNF would may send a CMNotify unless xNF configured to suppress event on ONAP origination

Controller (SDN-R) gets an ACK back from the xNF that the parameter change was successful.






C&PS WRITING: From Controller SDN-C





DU/PNF

The Controller (SDN-C) also sends a message to the xNF to update the parameter. This may be done via NetConf/O1/Ansible



CU/VNF

Netconf **PNF** VNF

CM Notification **Change Config**

xNF would may send a Standards Defined VES unless xNF configured to suppress event on ONAP origination

ONAP RUN-TIME

SO, Policy, or Control Loop has determined a parameter update is needed to the xNF. The Controller (SDN-C) eventually gets the configuration update. SDN-C publishes to the DMaaP bus a configuration update event.

Controller DB

Controller

SDN-C, VF-C, APP-C

Controller (SDN-C) gets an ACK back from the xNF that the parameter change was successful.

DMaaP

R8+ The configuration & standards service as a stand-alone component subscribes to the DMaaP topic and gets the DMaaP event off the DMaaP bus to update the internal database. A configuration namespace topic is used, 3GPP-Provisioning

Configuration NameSpace topic

3GPP-Provisioning

Config & Persist Service



C&PS Database Read/Write

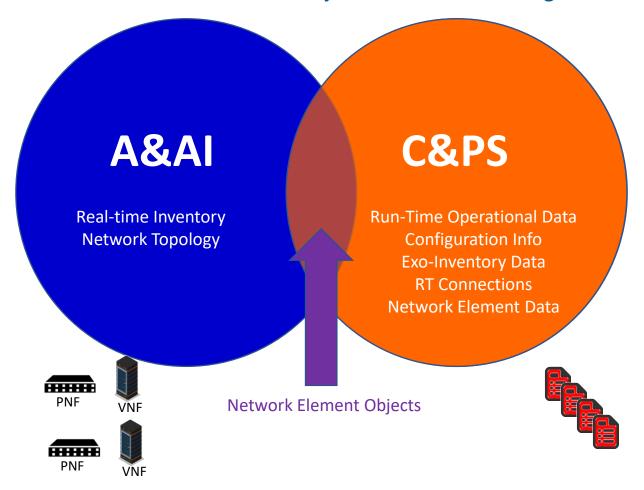
> **Run-Time Operational Data Configuration Info Exo-Inventory Data RT Logical & Physical Connections**





A&AI vs C&PS

Concepts – A&AI conceptually stores Real-time inventory view of connected and "topology" of xNFs that ONAP sees. C&PS stores Network Element Data. A&AI and C&PS overlaps because they both need to know about Network Element objects so that can managed & orchestrated.





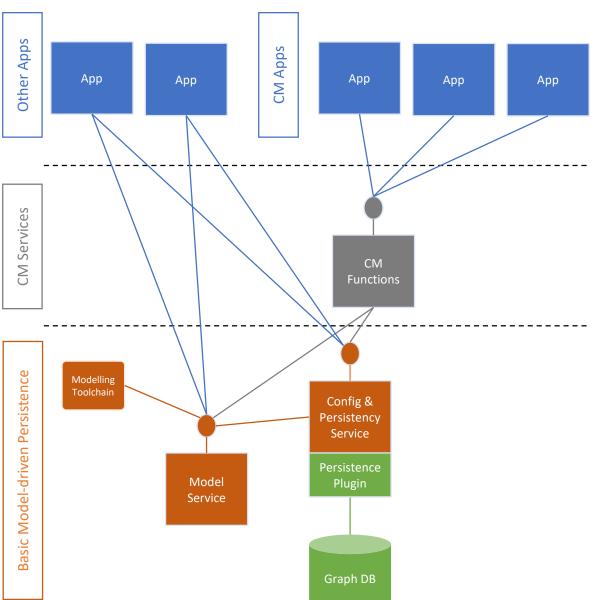


R7 – Model Driven Configuration & Persistency Service Proof of Concept



R7 Model Driven C&PS PoC (Ericsson)



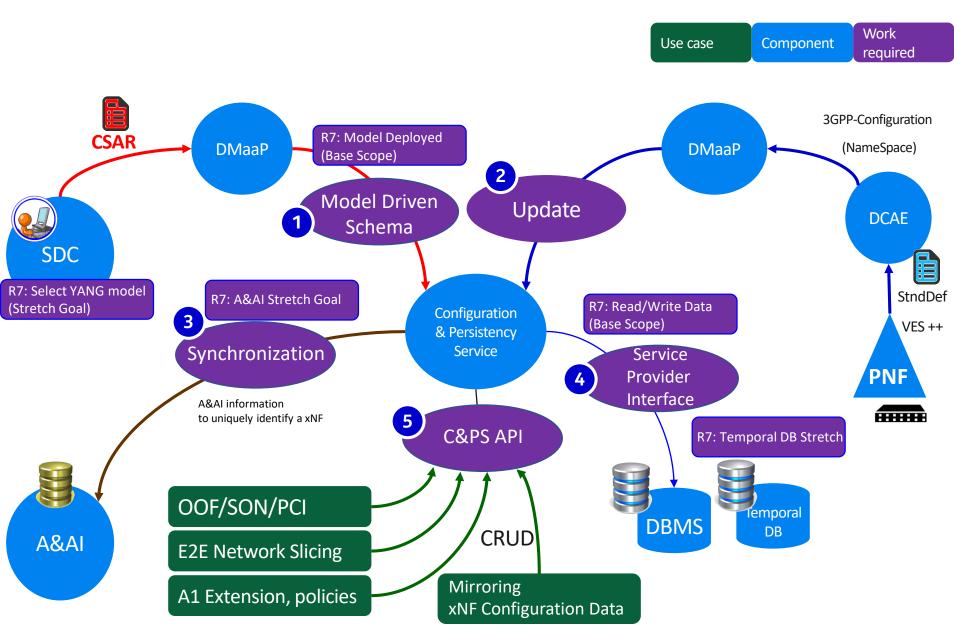


- Provide schema-less model-driven (type safe) access to data which is owned by applications or indirectly by network functions
 - Applications own their own subset of the data according to cloud native principles; in a separate logical or actual CPS instance
- Provide a model-driven specification for integrating external data sources
- Persisted data can be normalized or nonnormalized
- Supports bulk, incremental and attribute value change reconciliation. It is best suited to data that is hierarchical and/or highly connected.
- New model versions can be introduced onthe-fly to the model repository to allow for evolution of the management platform to support network function versions without the need for a software change
- The Model Service is populated in multiple ways
 - Network function models are automatically injected by the Design and Onboarding component when the software packages are onboarded to it
 Models are discovered from the
 - Models are discovered from the network functions on instantiation
 - Application-specific models are injected by the App Manager when the app is deployed



R7 Model Driven C&PS PoC









R7 Model Driven C&PS PoC Lessons Learned

What we we hope to learn what we did learn ...
What "base" S/W is there
Decision/Issues resolved into agreements
Performance/Capacity
TSC concerns -> allay fears questions







C&PS Roadmap











June 2021

C&PS Roadmap & R6-R8 Plan



Configuration & Persistency Service (CPS) Roadmap –

R6 Frankfurt

R7 Guilin



December,

2020

R8 Honolulu



C&PS 1.0

R6 C&PS

- CC-SDK/SDN-C solution
- Evolution of "ConfigDB"

Supporting R6 Use Cases:

SON/OOF/PCI U/C

C&PS 1.1

R6 C&PS Extensions

- Evolution of CC-SDK/SDN-C solution REQ322
- ► Supporting R7 Use Cases:
 - SON/OOF/PCI U/C
 - 5G E2E Network Slicing
 - A1 Policy extension (Ericsson)

Model-Driven PoC

- Write "base" C&PS
- Write NE Data
- Read NE Data
- Access Control

State Management PoC

 State Management PoC (BellCA) self-contained

<u>C&PS 2.0</u>

- → R8 C&PS stand-alone project proposal
 - Deprecate C&PS 1.0 &
 1.1
 - Project proposals
 TSC/Architecture S/C
 - Setup Project Repo

CPS FUNCTIONALITY:

- Data Recovery
- Model Adaption (Dynamic Schema)

Legend:

RED text is CC-SDK/SDN-C solution
BLUE text is the PoC & stand-alone project



C&PS Roadmap & R8-R10 Plan



June 2021

Configuration & Persistency Service (CPS) Roadmap –

R8 Honolulu



R9 Istanbul



R10 Kyoto



C&PS 2.0

R8 C&PS stand-alone

project proposal

- Deprecate C&PS 1.0 &
 1.1
- Project proposals
 TSC/Architecture S/C
- Setup Project Repo

CPS FUNCTIONALITY:

- Data Recovery
- Model Adaption (Dynamic Schema)

Legend:

RED text is CC-SDK/SDN-C solution

BLUE text is the PoC & stand-alone project

December, 20

Rx (future) development

CPS FUNCTIONALITY

- Data Auditing
- Topology Traversal
- Data History
- Roll-Back
- Database Backup
- Data Syncing
- Performance Optimization (Scaling)





Use Cases & Proof of Concepts



Use Cases



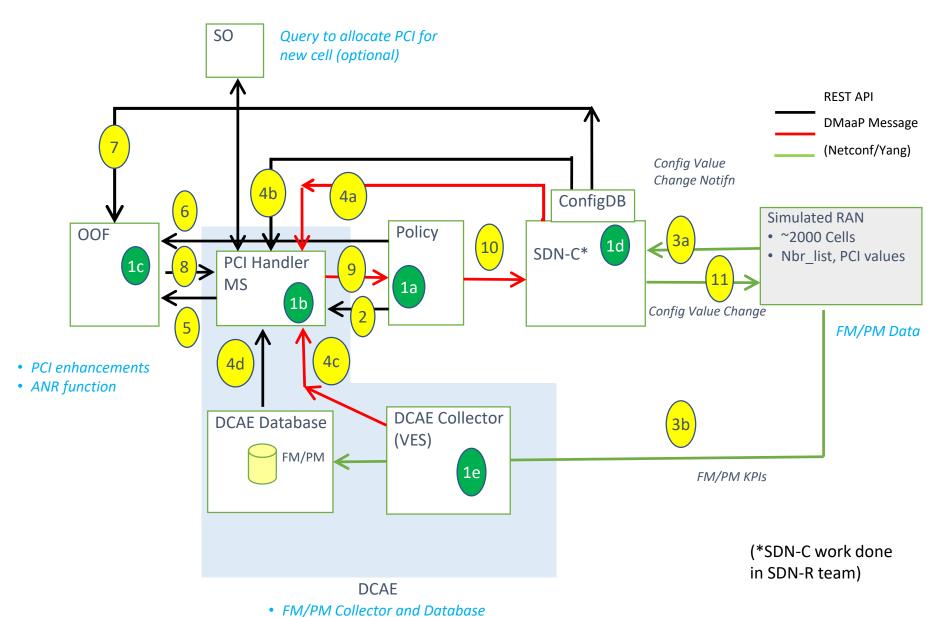
Proof of Concept

C&PS Use Cases and Proof of Concepts in R8

5G USE CASE	DESCRIPTION
OOF - SON (5G)	Optimization and SON functions for 5G RAN. Self-optimization, Self-Healing, Self-configuration.
NETWORK SLICING (5G Use Case)	Network Slicing defines Slices for 5G RAN systems. Network Slicing is a long-lead (multi-release) development. (will be presented in its own lecture at the Virtual Face to Face)
MOBILITY STANDARDS HARMONIZATION/ A1 adapter	A1 adapter: Enhancing the A1 adapter/interface capabilities in ONAP to manage A1 Policies, support multiple A1 targets in the RAN and multi-version A1 interface for different A1 targets, introduce secure TLS communication.
STATE MANAGEMENT POC	Bell Canada led PoC for State tracking and State management using C&PS Integration with C&PS (as a platform). Have the State management S/W now work with C&PS using available swaggers/APIs

OOF / SON / PCI Use Case







OOF / SON / PCI Use Case



- Config DB (MariaDB) used by PCI-H-MS (step 4b) and OOF (step 7)
- Query API (swagger JSON spec) exposed to other ONAP modules
- cellId needs to be globally unique (assumed eCGI) and align with ONAP YANG model, ORAN, 3GPP
- pnf-name indicates netconf server to be used for interactions regarding cells

ant (Object)

Pnf object (pnf-name, pnf-id) to be aligned with A&AI (A&AI/ConfigDB interaction to be finalized in Dublin release)

Cell (Object)		
Attribute	Format	
networkld	string	
cellId	string	
pciValue	uint64	
nbrList	list of cellId	
lastModifiedTS	timestamp	
pnf-name	string	

piii (Object)	
Attribute	Format

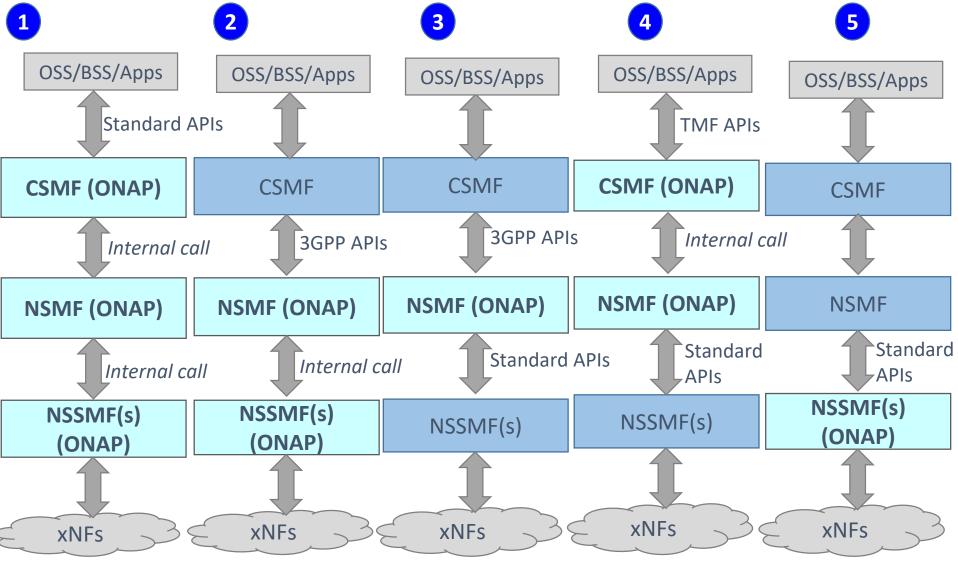
Attribute	Format
pnf-name	String
cells	List of cellID's
lastModifiedTS	timestamp

ConfigDB API

API	Input	Output
GET cellList	networkld, ts	List of cellIds
GET PCI	cellid, ts	PCI Value
GET nbrList	cellid, ts	List of cellIds and their PCI values
GET pnf- name	cellID, ts	pnf-name

End to End Network Slicing Use Case





3rd party component





End to End Network Slicing Use Case



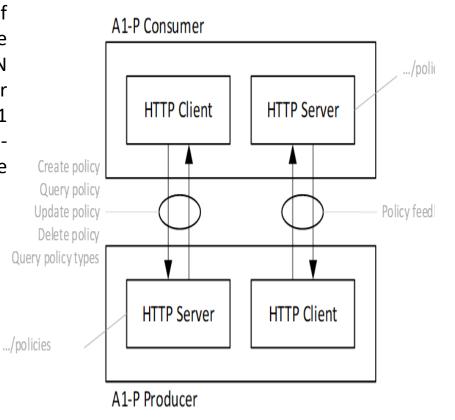
NetworkSlice	Network Slice NRM	operationalState
NetworkSlice	Network Slice NRM	administrativeState
NetworkSlice	Network Slice NRM	serviceProfileList
NetworkSlice	Network Slice NRM	networkSliceSubnetRef
NetworkSliceSubnet	Network Slice NRM	operationalState
NetworkSliceSubnet	Network Slice NRM	administrativeState
NetworkSliceSubnet	Network Slice NRM	nsInfo
NetworkSliceSubnet	Network Slice NRM	sliceProfileList
NetworkSliceSubnet	Network Slice NRM	managedFunctionRef
NetworkSliceSubnet	Network Slice NRM	networkSliceSubnetRef
ServiceProfile	Network Slice NRM	serviceProfileId
ServiceProfile	Network Slice NRM	sNSSAIList
ServiceProfile	Network Slice NRM	pLMNIdList
ServiceProfile	Network Slice NRM	perfReq
ServiceProfile	Network Slice NRM	maxNumberofUEs
ServiceProfile	Network Slice NRM	coverageAreaTAList
ServiceProfile	Network Slice NRM	latency
ServiceProfile	Network Slice NRM	uEMobilityLevel
ServiceProfile	Network Slice NRM	resourceSharingLevel
ServiceProfile	Network Slice NRM	sST
ServiceProfile	Network Slice NRM	availability
SliceProfile	Network Slice NRM	sliceProfileId
SliceProfile	Network Slice NRM	sNSSAIList
SliceProfile	Network Slice NRM	pLMNIdList
SliceProfile	Network Slice NRM	perfReq
SliceProfile	Network Slice NRM	maxNumberofUEs
SliceProfile	Network Slice NRM	coverageAreaTAList
SliceProfile	Network Slice NRM	latency
SliceProfile	Network Slice NRM	uEMobilityLevel
SliceProfile	Network Slice NRM	resourceSharingLevel





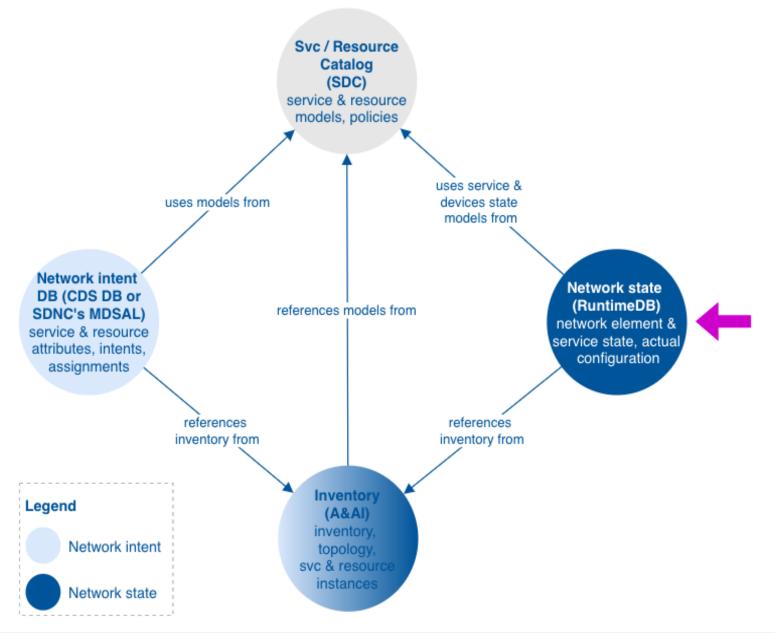
A1 Policy Extension ORAN-ONAP Harmonize

Executive Summary - This requirement enhances the A1 adapter/interface capabilities provided in Rel as part of 5G/ORAN & 3GPP Standards Harmonization requirement (REQ-38). O-RAN has defined A1 interface specification in the context of the management of 5G RAN elements to provide intent based policies for optimization of the RAN network performance. Planned enhancements for Rel 7 include additional support for managing A1 Policies, multiple A1 targets in the RAN, multiversion support for different A1 targets, and secure TLS communication.



State Management PoC (Bell Canada)



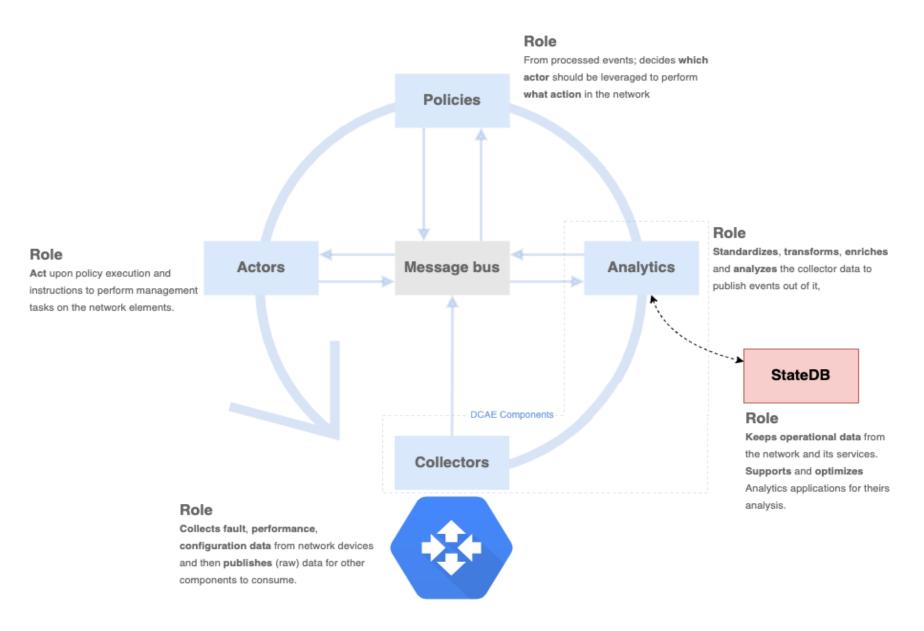






State Management PoC (Bell Canada)







State Management PoC (Bell Canada)



state-controller State Controller **GET** /states retrieveByFilter POST /states add **GET** /states/{timestamp} retrieve **DELETE** /states/{timestamp} delete **GET** /states/search retrieveByQuery





APPENDIX



Benjamin Cheung

Access, Syncing, Indexing Runtime Config DB

ACCESS TO C&PS Database (READ/WRITE):

READ ONLY - Run-Time parameters can be READ by any ONAP platform component and any ONAP plug-in. Examples of ONAP platform components are A&AI, SDC, SDNC etc.

READ/WRITE - Parameters can be READ/WRITE from Controllers, DCAE (future), VES Collector/DMaaP, A&AI, Policy/CLAMP (future) and other components with permission settings.

DEFAULT - SO (future), DCAE, A&AI (indirectly), Controllers (CDS, APPC, SDNC) will have default read/write access to C&PS Database

DEFINABLE - Other components will have default read-only access to Config & Persist Service but can be given Read/Write access on a per record basis.

SYNCING NEW XNF ADDED or DELETED (A&AI):

ELEMENT SYNC - Software keeps the A&AI elements with the elements in the RunTime Config DB in Sync. When the network first being established, a *GetAlIPNFs* function from A&AI can be used on startup.

A&AI - A&AI is still the master of valid entities in the network and provides a dynamic view of the assets (xNFs) available to ONAP

C&PS Database - The C&PS Database is a master of the associate (exo-inventory) data associated with the entities.

DYNAMIC VIEW - When a xNF appears or is removed from the system, C&PS Database records will be added/removed based on A&AI entries.

LOGIC - When a xNF appears is removed there is logic to determine how and when something is to be updated. There is some intelligence to know what elements of update.

INDEXING:

INDEXING - Data Records will be indexed by xNF (VNF, PNF, ANF). It would be an objective to have a similar indexing mechanism as A&AI. May also need an index to be a logical object ID.

RETRIEVAL - How are data records retrieved efficiently. This relates how the records are indexed.






Dependencies vs Scope

<u>DEPENDENCIES</u> – need to operate

SDC Yang Model (to load schema)
ability to process & translate yang models into schemas
AAF (intra-ONAP security)
Database implementation for Data Persistency
(for example MariaDB)



DMaaP (some use cases to work / indirect dependency)



SCOPE



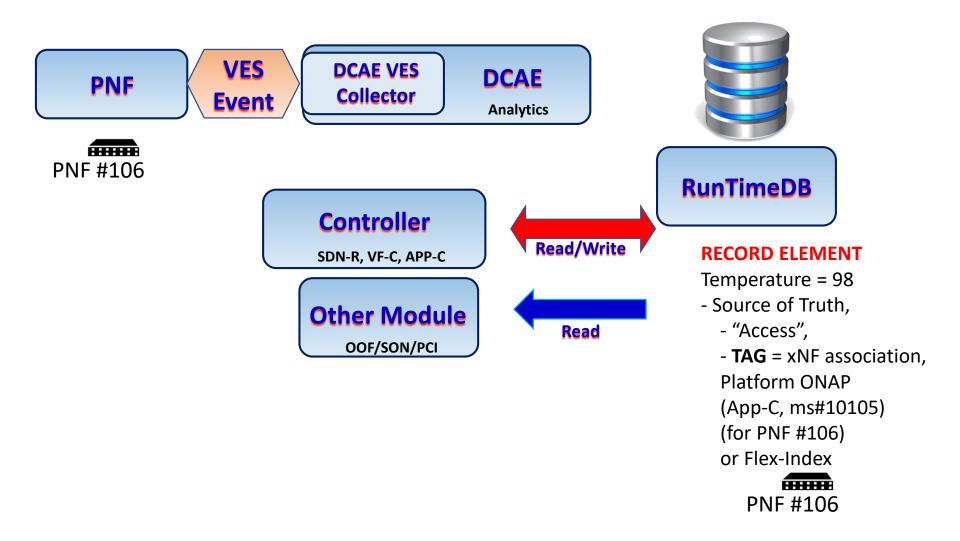
C&PS Database

RECEIVE INFORMATION
WRITE INFORMATION
PUBLISH CHANGES
REFERENTIAL INTEGRITY
INGEST PACKAGES
LOGICAL OBJECTS
ASSOCIATIONS
CARDINALITY RULES
LINKING RESTRICTIONS
SYNCHRONIZATION
DATA INTEGRITY & RECOVERY







Config & Persist Service (Run-Time View)







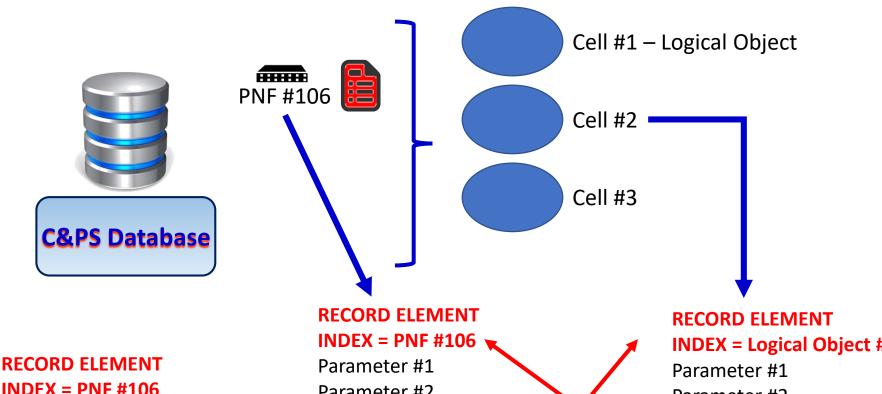




A&AI correlated/Index to RunTimeDB
Publish changes in A&AI, notification on DMaaP

Indices into Config & Persist Service may also use Flex-Index (such as CellID)

C&PS Database (Run-Time View)



INDEX = PNF #106

Parameter #1

Parameter #2

Parameter #3

Logical object, Cell #1

Cell Parameter #1

Cell Parameter #2

Cell Parameter #3

Parameter #2 Parameter #3 State Info X.733 **Associations** { Logical Object #111 Cell #2 } **Cardinality Rules**

Linking Restrictions

INDEX = Logical Object #111

Parameter #2

Parameter #3

State Info

Associations

{ PNF #106 }

Cardinality Rules

Linking Restrictions



R7 Model Driven C&PS PoC (Ericsson)



